HBPR-450M-10K-IN-FS(T)

High-Speed Balanced Photoreceiver



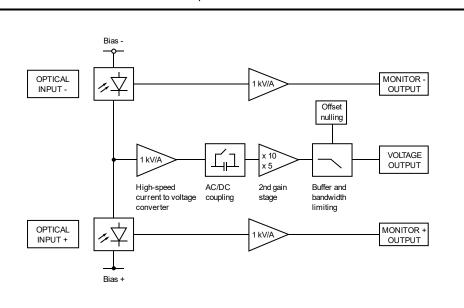
Features

- Bandwidth DC to 450 MHz
- Common-Mode Rejection Ratio (CMRR) 35 dB typ.
- InGaAs-PIN detectors, 0.3 mm active diameter
- Spectral range 800 1700 nm
- Very low NEP, down to 6.5 pW/√Hz
- Transimpedance gain switchable 5 x 10³ V/A, 10 x 10³ V/A
- High dynamic input range up to 2 x 10 mW balanced optical power
- Fast monitor outputs with 10 MHz bandwidth and 1 x 10³ V/A gain
- Switchable low pass filter for minimizing wideband noise
- Free-space input 1.035"-40 threaded, alternatively 25 mm diameter unthreaded
- UNC 8-32 and M4 tapped holes for mounting on standard posts with metric and imperial thread

Applications

- Spectroscopy
- Heterodyne detection
- Optical coherence tomography (OCT)
- Optical delay measurement
- Differential optical front-end for oscilloscopes, spectrum analyzers,
 A/D converters and RF lock-in amplifiers

Block Diagram



SOPHISTICATED TOOLS FOR SIGNAL RECOVERY

E M T O

HBPR-450M-10K-IN-FS(T)

High-Speed Balanced Photoreceiver

Available Input Versions

HBPR-450M-10K-IN-FST



Picture shows two 1.035"-40 threaded

flanges with internally threaded coupler rings mounted (outer diameter 30 mm)

1.035"-40 threaded flange for free space applications, compatible with many optical standard accessories.

HBPR-450M-10K-IN-FS



25 mm dia. unthreaded flange for free space applications compatible with many optical standard accessories.

Related Models

Various free space or fiber coupled HBPR models, with bandwidth up to 500 MHz, in the spectral range from 320 nm to 1700 nm are available.

Example: FC input



fix/permanent FC fiber connector for high coupling efficiency, excellent conversion gain accuracy and common mode rejection ratio (CMRR).

See further information and separate datasheets on www.femto.de

Available Accessory

PS-15



power supply, input: 100 - 240 VAC, output: $\pm 15 \text{ VDC}$, +400/-250 mA

Specifications

Test conditions $V_S = \pm 15 \text{ V},$

 $V_S = \pm 15 \text{ V}$, $T_A = 25 \,^{\circ}\text{C}$, signal output terminated with 50 Ω ,

Monitor outputs terminated with 1 $M\Omega$

Gain

Transimpedance gain

 $5 \times 10^3 \text{ V/A } (2^{\text{nd}} \text{ gain } x5), 10 \times 10^3 \text{ V/A } (2^{\text{nd}} \text{ gain } x10)$

switchable (@ 50 Ω load)

Gain accuracy

±1 % electrical

Conversion gain

 4.75×10^3 V/W typ. (@ 2^{nd} gain x5, 1550 nm) 9.50×10^3 V/W typ. (@ 2^{nd} gain x10, 1550 nm)

Common mode rejection ratio

50 dB typ. (f \leq 100 MHz)

(CMRR)

35 dB typ. (f \leq 450 MHz)

Frequency Response

Lower cut-off frequency

DC / 10 Hz, switchable

Upper cut-off frequency

450 MHz, switchable to 20 MHz

SOPHISTICATED TOOLS FOR SIGNAL RECOVERY

F E T O

HBPR-450M-10K-IN-FS(T)

High-Speed Balanced Photoreceiver

Specification (continued)

Time Response Rise/fall time (10 % - 90 %) 0.95 ns (@ 2nd gain x5); 1.02 ns (@ 2nd gain x10)

17.50 ns (low pass filter 20 MHz)

minimum 6.5 pW/√Hz (@ 1550 nm) Input Noise equivalent power (NEP)

> 6.9 pW/√Hz (@ 1550 nm, 20 MHz) 20.0 pW/√Hz (@ 1550 nm, 200 MHz) 38.0 pW/ $\sqrt{\text{Hz}}$ (@ 1550 nm, 450 MHz)

Maximum differential CW power

for linear amplification

210 μW (@ 2nd gain x5, DC-coupled, 1550 nm) 105 μW (@ 2nd gain x10, DC-coupled, 1550 nm)

1.3 mW (@ AC-coupled, 1550 nm)

(common mode power)

Max. optical CW balanced power 10 mW (on each photodiode, @ 1550 nm)

Monitor optical saturation power

(limit for linear amplification)

10.5 mW (@ 1550 nm)

Detector Detector InGaAs-PIN photodiode

> Ø 300 µm Active area 800 - 1700 nm Spectral range

Sensitivity 0.95 A/W typ. (@ 1550 nm)

Signal Output ±1.0 V (@ 50 Ω load) Output voltage range

for linear operation and low harmonic distortion

Max. output voltage $\pm 2.0 \text{ V } (@ 50 \Omega \text{ load})$

Offset voltage compensation ± 100 mV typ., adjustable by offset potentiometer

Output impedance 50Ω (terminate with 50Ω load)

Slew rate 2800 V/µs Max. output current 70 mA

-30 dB @ < 100 MHz Output return loss S22

-20 dB @ < 800 MHz

Output noise 2.4 mV_{RMS} (16 mV_{PP}) (@ 2nd gain x5)

4.6 mV_{RMS} (31 mV_{PP}) (@ 2nd gain x10)

0.25 mV_{RMS} (1.7 mV_{PP}) typ. (@ 2nd gain x5, BW: 20 MHz) 0.4 mV_{RMS} (2.7 mV_{PP}) typ. (@ 2nd gain x10, BW: 20 MHz) (@ 50 Ω load, no signal on detectors, measurement

bandwidth 2 GHz)

Monitor Outputs Monitor output gain 1 x 10³ V/A (@ \geq 100 kΩ load)

> 0 ... +10 V (@ ≥ 100 kΩ load) Monitor output voltage range

Monitor output impedance 50 Ω (terminate with ≥ 100 kΩ load)

Monitor output max. output current

30 mA typ.

Monitor output bandwidth DC ... 10 MHz Monitor output noise $0.6 \text{ mV}_{RMS} (4 \text{ mV}_{PP})$

> (@ 100 k Ω load, no signal on detectors, measurement bandwidth 200 MHz)

1.4305 stainless steel, nickel-plated (FST flange) Input Flange Material

AlMg4.5Mn, nickel-plated (FS flange)

HBPR-450M-10K-IN-FS(T)

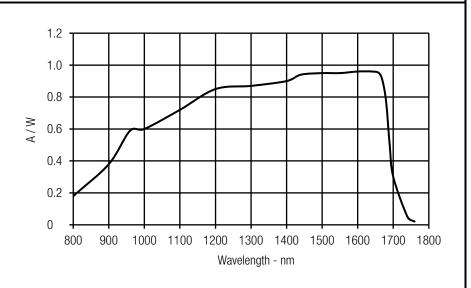
High-Speed Balanced Photoreceiver

	nigii-speeu b	alaliceu P	HOTOLECEIAEL
Specification (continued)			
Coupler Ring (FST version only)	Material	1.4305 stainless steel, glass bead blasted	
Power Supply	Supply voltage	±15 V (±14.5 V ±16.5 V)	
	Supply current	$-90\ /\ +120\ \text{mA}$ (depends on operating conditions, recommended power supply capability min. $\pm 200\ \text{mA})$	
Case	Weight	400 g (0.88 lbs)	
	Material	AIMg3Mn, nickel-plated	
Temperature Range	Storage temperature	−40 +85 °C	
	Operating temperature	0 +60 °C	
Absolute Maximum Ratings	Max. CW power (averaged)	12 mW (on each photodiode)	
	Power supply voltage	±20 V	
Connectors	Input	FS version	25 mm dia. unthreaded flange for free space applications
		FST version	1.035"-40 threaded flange for free space applications and for use with various types of optical standard accessories
	Output	SMA jack (female)	
	Power supply	Lemo® series 1S, 3-pin fixed socket (mating plug type: FFA.1S.303.CLAC52)	
		-Vs O O P	Pin 1: +15 V S Pin 2: -15 V Pin 3: GND
Scope of Delivery	HBPR-450M-10K-IN, 2 x threaded coupler ring (FST version only), Lemo® 3-pin connector, 3 x adapter SMA (male) to BNC (female), datasheet		
Ordering Information	HBPR-450M-10K-IN-FS	25 mm dia. unthreaded flange for free space applications	
	HBPR-450M-10K-IN-FST	1.035"-40 threaded flange for free space applications and for use with various types of optical standard accessories	

HBPR-450M-10K-IN-FS(T)

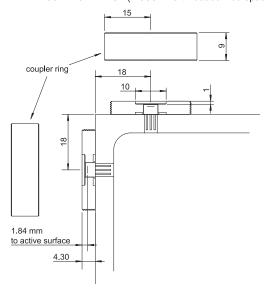
High-Speed Balanced Photoreceiver

Spectral Responsivity

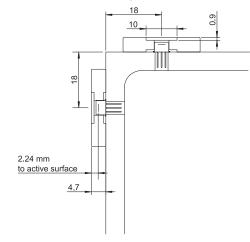


Detector Position

HBPR-450M-10K-IN-FST (1.035"-40 threaded free space input)



HBPR-450M-10K-IN-FS (25 mm dia. unthreaded free space input)



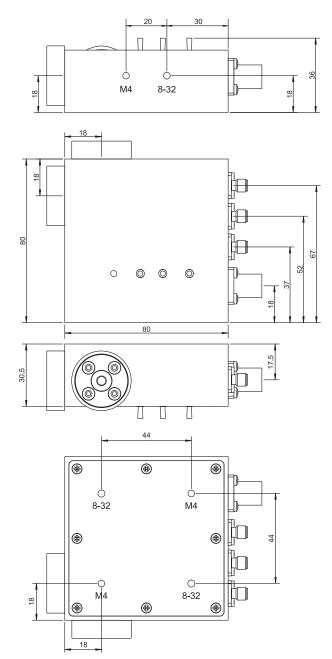
SOPHISTICATED TOOLS FOR SIGNAL RECOVERY

F E M T O

High-Speed Balanced Photoreceiver

Dimensions

Case dimensions for HBPR-450M-10K-IN (FS/FST model):



All measures in mm unless otherwise noted.

The bottom plate may be rotated to match the appropriate mounting thread to the optical axis by unscrewing the 8 screws.

FEMTO Messtechnik GmbH Klosterstr. 64 10179 Berlin · Germany Phone: +49 30 280 4711-0 Fax: +49 30 280 4711-11 Email: info@femto.de www.femto.de Specifications are subject to change without notice. Information provided herein is believed to be accurate and reliable. However, no responsibility is assumed by FEMTO Messtechnik GmbH for its use, nor for any infringement of patents or other rights of third parties which may result from its use. No license is granted by implication or otherwise under any patent or patent rights of FEMTO Messtechnik GmbH. Product names mentioned may also be trademarks used here for identification purposes only.

© by FEMTO Messtechnik GmbH · Printed in Germany

F E M T O